

# CleanScrape® Cleaners



The <u>CleanScrape® Cleaner</u> is mounted diagonally on the discharge pulley and forms a three-dimensional curve. The cleaner has a matrix of tungsten carbide scrapers incorporated into the main rubber body during the vulcanization process. Despite a relatively low contact pressure between the belt and cleaner 85 to 95% of the adhering material is removed.

#### **FEATURES & BENEFITS**

- Optimum cleaning results
- Simple installation
- · Lowest required space for installation
- Lowest consumption of belt energy
- Removed material returns to main flow
- · Low wear to the belt
- · Low wear to the cleaner
- · Suitable for use with all types of mechanical joints

- Ratio of scraper length to belt width 1.2: 1
- Long life expectancy
- Low maintenance
- · Low life-cycle costs
- · Available with stainless steel installation kits
- · Suitable for use in explosive atmospheres
- · Suitable for use with reversing belts

# **SPECIFICATIONS**

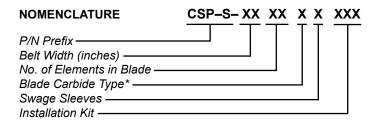
Cleaner Type	Pulley Diameter in. (mm)		Belt Width	Maximum Belt Speed fpm (m/sec)	
	Min.	Max.	in. (mm)	Vulcanized Splice	Mechanical Splice
CSP-S	12 (300)	20 (508)	18–48 (457–1219)	1100 (6)	800 (4)
CSP-M	22 (550)	34 (864)	18–72 (457–1829)	1500 (8)	800 (4)
CSP-L	36 (900)	50 (1270)	36–96 (914–2438)	1500 (8)	800 (4)

# **CARBIDE BLADE SELECTION**

Carbide Selection	Application Description	Typical Materials
TU01	Suitable for less abrasive materials and low belt speeds. Applicable with mechanical belt splices.	Limestone, Salt, Sugar, Coal
TU02	Suitable for moderately abrasive materials and medium belt speeds. Applicable with mechanical belt splices.	Gravel, Clinker, Sandstone
TU03	Suitable for highly abrasive materials and high belt speeds. Do not use with mechanical belt splices.	Sand, Glass, Ore
TU04	Suitable for extremely abrasive materials and highest belt speeds.  Do not use with mechanical belt splices.	Quartz Sand, Glass Ash, Ore
TU05	Suitable for conditions similar to TU01 and TU02 with chemical resistance. Applicable with mechanical belt splices.	



# TECHNICAL DATA SHEET



\*See Carbide Blade Selection Table

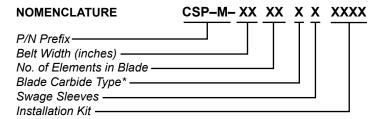
**SWAGE SLEEVES** 

C: Copper Blank: Aluminum

#### **INSTALLATION KIT**

T1: Standard Steel Spring TensionerT1C: Stainless Steel Spring TensionerT2: Multifunctional Steel Spring Tensioner

T2C: Multifunctional Stainless Steel Spring Tensioner



\*See Carbide Blade Selection Table

#### **SWAGE SLEEVES**

C: Copper Blank: Aluminum

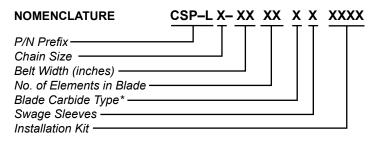
#### **INSTALLATION KIT**

T28: 2.8 KN Steel Spring Tensioner

**T28C**: Stainless Steel 2.8 KN Spring Tensioner

T42: 4.2 KN Steel Spring Tensioner

T42C: Stainless Steel 4.2 KN Spring Tensioner



\*See Carbide Blade Selection Table

### **CHAIN SIZE**

6: 6mm Chain for 2.8 KN and 4.2 KN Tensioners

8: 8mm Chain for 6.6 KN Tensioners

# **SWAGE SLEEVES**

C: Copper Blank: Aluminum

#### **INSTALLATION KIT**

T28: 2.8 KN Steel Spring Tensioner

T28C: Stainless Steel 2.8 KN Spring Tensioner

T42: 4.2 KN Steel Spring Tensioner

T42C: Stainless Steel 4.2 KN Spring Tensioner

T66: 6.6 KN Steel Spring Tensioner

T66C: Stainless Steel 6.6 KN Spring Tensioner



Martin Engineering USA

One Martin Place Neponset, IL 61345-9766 USA 800 544 2947 or 309 852 2384 Fax 800 814 1553 www.martin-eng.com

COMPANY WITH QUALITY SYSTEM CERTIFIED BY DNV = ISO 9001:2008 =

