

TRANSFER POINT PRODUCTS

CONTAIN • CONTROL • ADVANCE

L3649




PROBLEM FUGITIVE MATERIALS Escape of materials from conveyors is an everyday occurrence. It occurs in the forms

Escape of materials from conveyors is an everyday occurrence. It occurs in the forms of spillage and leakage from transfer points or carryback that adheres to the belt past the discharge point and drops off along the conveyor return. It also occurs in the form of airborne dust that is carried off and settles on structures, equipment and the ground.

Carryback falls under the conveyor, spillage falls to the sides and dust falls on everything, including systems and structures above the conveyor. Left unchecked, fugitive materials represent an ever-increasing drain on a conveyor's efficiency, productivity and profitability. Materials lost from the conveyor system cost the plant in a number of ways:

- · Reduced operating efficiency
- Increased conveyor maintenance costs
- · Reduced plant safety

- · Lowered employee morale
- · Diminished product quality
- · Heightened scrutiny from outside agencies





A NEW STANDARD FOR CONVEYOR DESIGN

Martin Engineering has created a new standard in conveyor architecture. The modular system rethinks the problems of traditional conveyor design from the ground up and places more emphasis on safety, control of fugitive material and ease of service.

Designed to provide a clean, safe and productive system, modular conveyor architecture is cost competitive and flexible enough to be easily upgradeable to solve operation-specific problems. Modular products can be used in part or as a whole system; in conjunction with or as a complement to traditional C-Channel conveyor structure and offers a number of benefits over conventional conveyor design.

Reduce Dust and Spillage Improve Safety Reduce Cleanup Headaches Improve Regulatory Compliance Improve Serviceability Simple Accessibility Upgradeable and Cost-Efficient



KEY COMPONENTS

(1) BELT SUPPORT

For an effective, minimum-spillage transfer point, it is essential that the belt's line of travel be stabilized with proper belt support in the load zone.

(2) **SEALING SYSTEM**

A crucial requirement in any transfer point designed for reduced spillage and high efficiency is an effective sealing system at the edge of the belt.

(3) BELT TRACKING

Belt tracking must be controlled before spillage can be eliminated.

(4) TAIL PULLEY PROTECTION

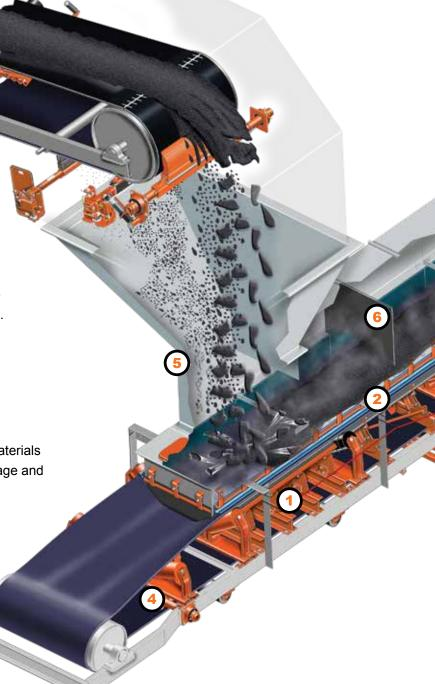
Pulley protection plows are installed to remove lumps and stray components from the belt before they can damage the pulley or belt.

(5) CHUTE STRUCTURE

Bulk materials should flow through a transfer chute evenly and consistently.

(6) DUST MANAGEMENT

Airborne dust is a common problem in bulk-materials handling operations. When both material spillage and airborne dust are controlled, the operation will be cleaner, safer and more productive.





BELT SUPPORT

MARTIN® MODULAR COMBINATION CRADLE

Installed under a belt conveyor loading zone, the Martin® Modular Combination Cradles absorb the force of falling material to prevent damage to the belt and structure. These medium-duty impact cradles stabilize the belt line to prevent material escape.

The center-roll option reduces friction and requires less conveyor drive horsepower than bars. Roller kit available for use with multiple units.

MODULAR UPGRADE:

Track-mounted to simplify installation and maintenance.



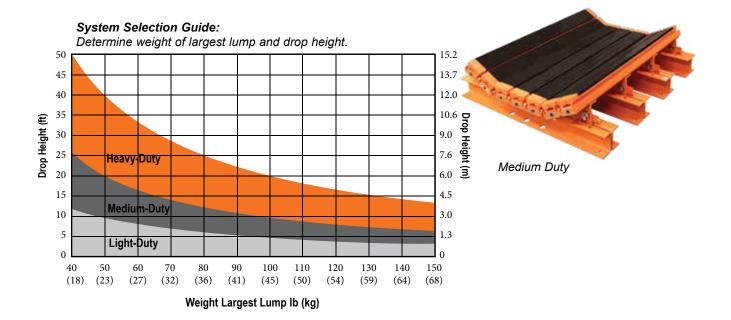


MARTIN® IMPACT CRADLE

Installed under a belt conveyor loading zone, the Martin® Impact Cradle absorbs the force of falling material to prevent damage to the belt and structure. Wing supports adjust to match any standard trough angle. An additional five degrees of fine tuning adjustment enables the cradle to match the idler profiles of different idler manufacturers. Rugged bars are composed of a top layer of low friction UHMW and a lower layer of energy-absorbing polyurethane.



Light Duty



CEMA STANDARD 575-2000

Code		L	M	Н	
Rating		Light-Duty	Medium-Duty	ty Heavy-Duty	
Impact	(lbf.)	< 8,500	< 12,000	< 17,000	
Force	(kN)	< 35	< 53	< 76	
My H (rof)	lbft.	< 200	< 1000	< 2000	
W x H (ref.)	kg-m	< 28	< 138	< 277	



Heavy Duty

MARTIN® HIGH-SPEED IMPACT CRADLE

Designed and engineered for high speed / high tonnage belts, Martin® High Speed Impact Cradles provide belt support in transfer points where belt speeds exceed the operating limits of ordinary impact bar belt support cradles.



MARTIN® MODULAR SLIDER CRADLE

Eliminates pinch points where trapped material can gouge or tear the belt and stabilizes the belt's path to improve sealing and tracking. Low-friction UMHW bars support belt edges to stabilize the belt line, eliminating belt sag and bounce. Proprietary "box" design allows each bar to be turned over to provide a second wear life.



MODULAR UPGRADE:

Track-mounted to simplify installation and maintenance.

MARTIN® SLIDER CRADLE

Eliminates pinch points where trapped material can gouge or tear the belt and stabilizes the belt's path to improve sealing and tracking. The conveyor belt glides over its UHMW bars without heat buildup. Its unique "box bars" provide dual-wear surfaces for double wear life

Center rollers are recommended for applications where capacity is over 450 tph (408 MT/h). Order Support Roller Kit P/N 36725.



MARTIN® IDLER CONVERSION KIT

Simple retrofit links two or more troughing idler frames, replacing the wing rollers with Martin® Slider Bars. Utilizes existing idler frames and center rollers and conforms with idlers from a wide range of manufacturers.



MARTIN® RETURN ROLLER

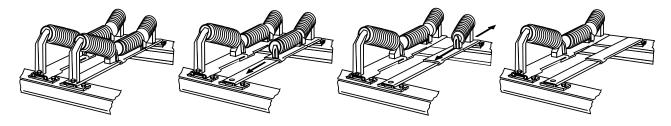
Sliding track-mount design reduces risk of injury and allows replacement to be done quickly and easily from a single side of the belt. Three-piece hanger frame accommodates belt widths from 24 to 72 inches (500 to 2000 mm). Universal bracket fits most idlers and belt widths.



MARTIN® TRAC-MOUNT™ IDLERS

Idlers slide in and out of position without the need to raise the belt or move adjacent idlers to allow simple service. Clamp mounted to allow precision installation requiring only 8 inches (203 mm) of spacing. Mild steel or rubber rollers for CEMA Class B, C, D, or E.





Idler Removal: Simply remove one bolt and sliding roller frames will allow servicing without raising the belt or removing adjacent idlers.



SEALING SYSTEMS

MARTIN® EXTERNAL WEAR LINER

External wear liner is installed on the outside of the chute wall, simplifying wear liner inspection and replacement—both without confined-space entry. Improves liner and skirtboard sealing system performance without adding additional conveyor construction cost. The chute wall can be trimmed to avoid material buildup.



Installed outside conveyor transfer point skirtboards, Martin® External Wear Liner Retrofit Kit is an economical upgrade that improves skirtboard sealing and prevents spillage. It can be used on new installations or to upgrade systems utilizing Martin® ApronSeal™. Wearliners can typically be installed without requiring work inside the chute or interfering with existing chute supports.

MARTIN® WEAR LINER

Installed inside conveyor transfer point skirtboards, Martin® Wear Liner creates a dam to shield the sealing system from the weight of the material load, prolonging the life of the seal.

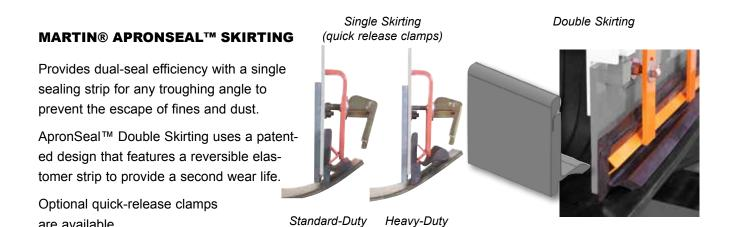
Straight wear liner is recommended in transfer points where impact or "bounce" of the material can lead to the entrapment of lumps between deflector liners and the chute wall.

For ease of installation, Martin® Wear Liner is available with predrilled and countersunk mounting holes.









MARTIN® SELF ADJUSTING SKIRTING

are available.

Self-adjusting skirting system rides the belt to create an effective seal automatically. Requires only six inches (152 mm) of clearance and only 1.5 inches (38 mm) free belt area for sealing. "L" System has an inward extension under the skirtboard to increase the range of tolerance for belt mistracking. Also availabe in Urethane XHD profile.




Sealing Systems Application Selection Guide

	Belt Trough Angle													
		0	20	35	45	0	20	35	45		0	20	35	45
(mm)	4.00 (102)													
٤	3.75 (95)													
.⊑ E	3.50 (89)													
Area	3.25 (83)													
Belt /	3.00 (76)													
ree B	2.50 (63)													
F.	2.00 (51)													
Ī	Self-Adjusting Skirting		Standard ApronSeal™				Heavy Duty ApronSeal™							

MARTIN® TAIL SEALING BOX

Forms an effective seal at entry point of transfer point loading zone to prevent material rollback off the conveyor. Keeps material on the belt and off the floor, protecting critical moving parts and components. Back seal clamps are mounted on the outside for ease of service, but the sealing strip lies on the inside for effective sealing.





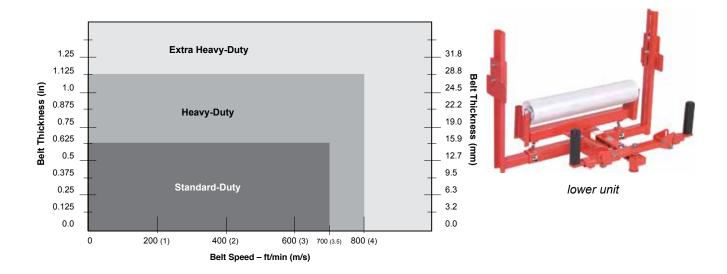
BELT TRACKING

MARTIN® TRACKER™

Provides immediate, powerful and continuous steering to correct a belt's path, preventing spillage, equipment damage and repairs. Systems for offset idlers are available. Three duty ratings available to meet material handling needs.

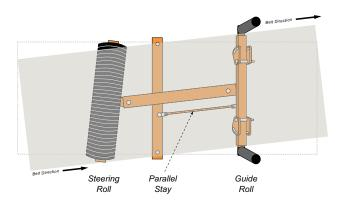


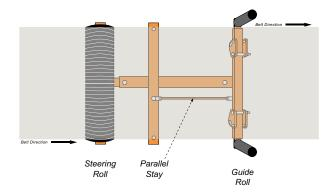
upper unit



HOW IT WORKS:

The MARTIN® Tracker has four main sections: steering roll, torque arm, parallel stay, and guide rolls. As the belt contacts the guide rolls, the torque arm pivots the steering roll, causing the belt to track to the center of the conveyor structure.





MARTIN® REVERSING TRACKER™

Reversing Tracker[™] features sensing rollers and lever arms on both sides of the unit. Available with stainless steel paddle wheel or air cylinder to activate the sensing rolls on the proper end of the unit. Switching mechanism options include: mechanical, air, and electric.





TAIL PULLEY PROTECTION

MARTIN® VPLOW XHD

Rugged, modular design with urethane side blades for longer wear and lower friction.

Designed for 42 to 96 in. (1,000 to 2,400 mm) belt widths. Three-piece frame construction simply bolts together for ease of assembly. Includes reversible mounts so the frame can be cut and installed between the stringers.



MARTIN® VPLOW HD

Economical solution for tail pulley protection in light- to moderate-duty applications. Effectively removes material before the conveyor enters the tail pulley, with a simple yet secure mounting that protects both the plow and pulley.



MARTIN® TORSION VPLOW

Mounted with self-adjusting torsion arm suspension, the Torsion VPlow maintains consistent pressure in front of the tail pulley. It rises and falls with fluctuations in belt tension and travel, for effective cleaning in all stages of blade wear, with easy to replace, bolt on rubber or urethane blades.



MARTIN® DIAGONAL PLOW

Prevents stray material from damaging the tail pulley, lagging or belting on reversing belts. Hung from brackets on both sides of the conveyor, the Diagonal Plow is engineered to float on the belt surface with pressure for cleaning, but without adding to belt tension or conveyor-drive power requirements.





CHUTE STRUCTURE

MARTIN® MODULAR CHUTE WALL

Pre-engineered, pre-fabricated components make it easy to design and install transfer point skirtboards and stilling zones to manage air flow and control dust. Compatible with Martin® External Wear Liner and Martin® Belt Sealing.

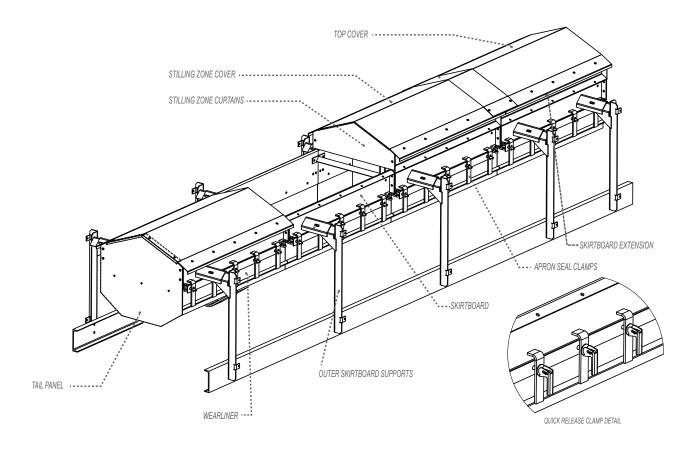


MARTIN® MODULAR SKIRTBOARD COVER & CHUTE WALL

Keeps climatic conditions outside and airborne dust inside. Installs simply and reduces cleanup expenses and environmental problems by 'shedding' debris and material to a safe area away from moving parts. Easy removal allows inspection of material and belt movement.



TYPICAL SYSTEM COMPONENTSSTILLING ZONE TRANSFER



Contact your Martin Engineering representative to discuss the best solution to meet your specific needs.

BELT SUPPORT

Martin® Combination Cradle

Cradle/Bars P/N	UCGBB
Cradle/Roller P/N	UCGBR
Flat Cradle P/N	31880
Picking Cradle P/N	37057
Roller Cradle Roller Kit P/N	UC-001670
Bar Material	Rubber/Urethane
Replacement Bar (Urethane/UHMW)	UC-001630
Duty Rating	Medium

Martin® Impact Cradle HD

P/N	37357
Replacement Bar (Rubber/UHMW)	36570
Standard Bar Length	24 in
Top Cover Material	UHMW

Martin® Impact Cradle LD & MD

Medium Duty - 4ft bars P/N	36318
Medium Duty - 5ft bars P/N	36516
Light Duty P/N	36010
Replacement Bar (Urethane/UHMW)	39102-4
Standard Bar Length	48 in.
Top Cover Material	UHMW

Martin® Trac-Mount Idlers

P/N	TMI2CP TMI2DP TMI2EP
Roller Options	Steel, Impact, Combination
Diameter Range	4 to 7 inches
CEMA Classes	A through E

Martin® Idler Conversion Kit

P/N	37135
Bar Material	UHMW Polyethylene

Martin® Return Roller

P/N	UCRR

Martin® Slider Cradle

P/N	UCGS
Bar Material	UHMW Polyethylene

Martin® Slider Cradle

P/N	36700
Replacement bars P/N	31275
Standard Bar Length	48 in.
Bar Material	UHMW Polyethylene

Martin® High-Speed Roller Cradle

P/N	HSRC

BELT SEALING

Martin® External Wear Liner

	 	-	
P/N			UC-003010

Martin[®] ApronSeal™ Skirting

Sealing System Selection Guide	L3636
Single Skirting P/N	100724
Single Skirting HD P/N	100723
Double Skirting P/N	100873
Double Skirting HD P/N	100861
Material Durometer	60 or 70 (standard)
Continuous lengths	300 feet
Trough Range	0° to 45°
Clamp Options	standard, low-profile, heavy- duty, quick release

Martin® Self Adjusting Skirting HD

P/N	37911
Replacement Rubber P/N	37911-R
Continuous Lengths	100 feet
Min. belt edge requirement	1.25 inches

Martin® Self Adjusting Skirting XHD

P/N	37911
Replacement Rubber P/N	37911-R
Continuous Lengths	100 feet
Min. belt edge requirement	1.25 inches

Martin® Tail Sealing Box

•	
P/N	33268

BELT ALIGNMENT

Martin® Tracker™

Standard Duty P/N	TKR-(24-54)XS
Heavy Duty P/N	TKR-(36-72)XH
Extra Heavy Duty P/N	37249

Martin[®] Tracker™ Reversing

Upper P/N	34695
Lower P/N	34694

Martin® Idler Aligner

P/N 38654	
-------------	--

TAIL PULLEY PROTECTION

Martin® VPlow XHD

P/N	PLWVH
Max. Belt Speed	1000 fpm
Blade Material	Urethane

Martin® VPlow HD

P/N	CPVHAS
Replacement Blade P/N	CPVHBSXXR
Max. Belt Speed:	CPVHBXXXX
Blade Material:	Rubber or Urethane

Martin® Torsion VPlow

P/N	CPVTAS
Rubber Blade P/N	CPVTBSXXR
Urethane Blade P/N	CPVTBXXXX
Max. Belt Speed:	900 fpm
Blade Material:	Rubber or Urethane

Martin® Diagonal Plow

P/N	22662
Rubber Blade P/N	24112
Urethane Blade P/N	25403
Max. Belt Speed:	900 fpm
Blade Material:	Rubber or Urethane

CHUTE STRUCTURE

Martin® Modular Chute Wall

	P/N	UC-003000
- 1	1 /11	00 00000

Martin® Skirtboard Cover

P/N	UC-00307

All components included for complete transfer point. Contact Martin for more details.

ROLL GEN™ SYSTEM

Martin® Roll Gen™ System

Martin® Roll Generator	RG1-010-XXPX
Martin® Roll Gen™ Power Supply P/N	39413
Martin® Roll Gen™ Continuous Power Supply P/N	contact us for specifica- tions





GLOBAL LOCATIONS



MARTIN ENGINEERING AUSTRALIA PTY LTD (HEAD OFFICE)

102 Christensen Road South Stapylton QLD 4207 + 61 1300 627 364 salesau@martin-eng.com www.martin-eng.com.au

