



POWERFUL, SAFE & EFFICIENT POWER TO PUT MATERIALS IN MOTION

L3748



# CONSEQUENCES OF POOR MATERIAL FLOW

# CHOKED PRODUCTION REDUCED OUTPUT STRANGLED EFFICIENCY HISSING MATERIAL INCREASED MAINTENANCE HISSED OPPORTUNITIES LOST PROFITS

### **SOLVING PROBLEMS IN MATERIAL FLOW**



Hammering on the bin or chute wall leads to damage to the wall surface, often called "hammer rash."



arches

plugs

buildups rat holes

Problems in material flow can bring an operation's efficiency and productivity to a halt. Hang-ups in storage systems and accumulations in process vessels choke material flow while bottlenecks create costly reductions in equipment and process performance. Poor material flow raises maintenance expenses and drags profits down.

Martin<sup>®</sup> Air Cannons supply a quiet but powerful release of compressed air that dislodges buildups and enhances the flow of bulk materials, to improve efficiency and maintain profitability.

Since 1974, Martin<sup>®</sup> Air Cannons have been used around the world to prevent buildups and improve material flow. Martin Engineering remains the leader in the application of air cannon technology to overcome bottlenecks and boost the movement of material through high-capacity vessels.



# **UNDERSTANDING VALVE DESIGN**

Martin Engineering offers a full line of air cannon technologies; representing both established traditional designs and the latest leading-edge innovations in valve design, as well as hybrid and multiple-valve technologies.

This matrix provides an overview of the range of valve designs and air cannons available from Martin Engineering.



### **POSITIVE-PRESSURE FIRING**

Requires pulse of air to trigger discharge, eliminating unintentional firings due to drops in pressure.

### **CENTRAL VALVE DESIGN**

Compact, powerful, and efficient, the complete valve assembly is centrally housed within the tank.

### MARTIN<sup>®</sup> HURRICANE

Most direct air path, maximum force output, minimal air consumption, smallest footprint, simplest installation, and one-step maintenance.

See page 6





### **NEGATIVE-PRESSURE FIRING**

Minimal plumbing requires only one line of air to fill tank and trigger valve.

VALVES	page 7
	page 7
NOZZLES	.page 8-9
Additional 4-in. Nozzles	. page 10
Part Numbers	. page 11

## MARTIN<sup>®</sup> TYPHOON

Hybrid design combines minimal plumbing with the most direct air path and maximum force output of centrally-located Hurricane valve technology.

See page 7





# **MARTIN® HURRICANE**

#### **MARTIN® HURRICANE AIR CANNON**

Positive-acting, centrally-located valve design represents state-ofthe-art engineering, with most direct air path, maximum force output, minimal air consumption, smallest footprint, and simplest installation.

- **Positive Action, High Output:** Maximum discharge strength from high velocity output with half the air volume, for highly effective discharge and reduced operating costs.
- Improved Safety: Discharge requires positive signal from solenoid, eliminating the risk of accidental firing.
- Allows Longer Air Lines: Positive-acting valve allows control solenoid to be positioned as far as 200 feet (60 m) from the tank, keeping solenoids away from harsh conditions and difficult service.



#### **ONE-STEP MAINTENANCE**

The design of the Martin<sup>®</sup> Hurricane Air Cannon allows for simple maintenance. The complete valve assembly can be removed in one easy step, working from one side of the tank.

It can be replaced within minutes to keep your process running. There is no need to ever remove the tank from the vessel for service.






# **VALVES & ACCESSORIES**









#### **MARTIN® HURRICANE RETROFIT VALVE**

Martin<sup>®</sup> Hurricane Air Cannon improves the flow of bulk materials and prevent outages due to discharge blockages, buildups and ratholes. The Hurricane features a new valve concept that provides more force, uses less air and simplifies installation and maintenance.

- Twice the force for half the air consumption when compared to our standard XHV 20-30 Air Cannon.
- Simple one-step maintenance program with all moving parts contained within a single assembly.
- **Increased safety** with a positive firing system; ensures the cannon fires only when you want it to.

#### **MARTIN® TYPHOON RETROFIT VALVE**

The Martin<sup>®</sup> Typhoon Air Cannon features a hybrid valve concept that provides more force, uses less air and simplifies maintenance in challenging applications with limited budgets.

- 60% more blast force and half the air consumption when compared to our standard XHV 20-30 Air Cannon.
- Single air line system.
- Simple one-step maintenance program with all moving parts contained within a single assembly.

#### **MARTIN® THERMO SAFETY SHIELD**

Slide gate safety valve allows timely maintenance on air cannons in high temperature processes without requiring the tank to be dismounted.

- Improve Employee Safety: Shelters workers from exposure to severe heat, gases, and high temperature material.
- **Simple to Install:** Sliding shield bolts between air cannon valve and mounting flange.
- Secure, yet Simple to Operate: Sliding shield operates under tough conditions, yet can be locked out to prevent intrusion.

#### **MARTIN® AIR CANNON CONTROLLER**

Energizes the solenoid valves to control the discharge for a system of up to ten Martin<sup>®</sup> Air Cannons.

- Precision Flow Management: Provides automatic sequencing of the discharge of up to ten cannons.
- Easy to Program: Integral keypad and LCD make it simple to set or adjust firing schedule.
- Indoor or Outdoor Installation: NEMA-4X Enclosure is water-tight/dust-tight/corrosion-resistant.



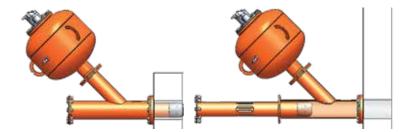
# MARTIN® SMART™ SERIES JET NOZZLE

#### QUICK AND EASY REPLACEMENT

The Martin<sup>®</sup> SMART<sup>™</sup> Series Jet Nozzle offers a simple yet innovative solution to the age-old problem of labor-intensive nozzle replacement. Eliminate the time and cost of cutting holes and breaking refractory to replace worn out nozzles.

- · Replacement is quick and easy
- Limits or entirely eliminates damage to surrounding refractory
- No need to remove the air cannon tank
- · Eliminates improper alignment
- · No entry required into the tower or cooler
- Provides the wide area of influence of a standard fan nozzle
- Available in straight or "Y" pipe arrangement








## MARTIN® SMART SERIES RETRACTABLE NOZZLE 360°

#### **360-DEGREE CLEANING**

The Martin<sup>®</sup> SMART<sup>™</sup> Series Retractable Nozzle 360° is used for hard to reach locations in cement towers and other high-temp applications. The 360-degree nozzle makes cleaning on the center of the wall possible. Serviceable from the outside of the tower/vessel, so no waiting until the next scheduled outage for nozzle assembly replacement.

- · 360-degree effective cleaning area
- Nozzle extends to fire then retracts to protect exposed tip from extreme heat
- Works with standard air cannons (150L Martin<sup>®</sup> Hurricane is recommended)
- Nozzle weldment is serviceable from the outside of the riser duct
- Controlled by one solenoid (110 volt / 220 volt / 24 volt)
- Less aggressive than blasting, eliminating damage to refractory from improper use of compressed CO<sub>2</sub>

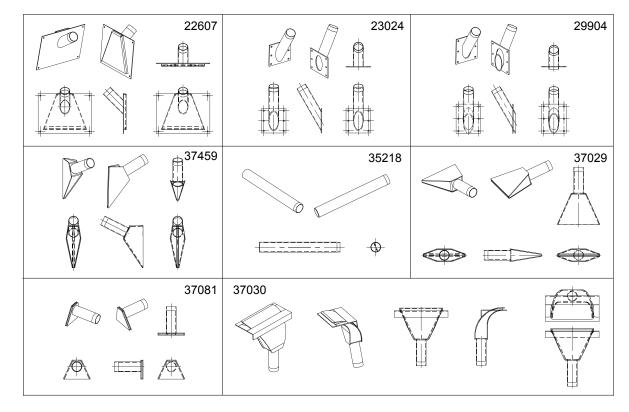




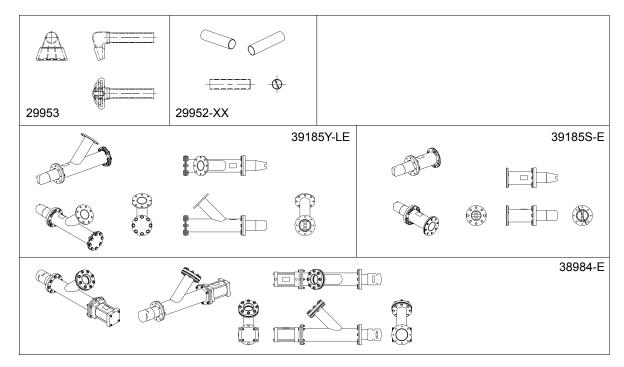
Nozzle extended

# **4-INCH NOZZLES**

#### **AMBIENT-TEMPERATURE NOZZLES**



#### **HIGH-TEMPERATURE NOZZLES**



Martin provides a wide range of nozzles to suit your specific applications.

## **AIR CANNONS**

#### MARTIN® HURRICANE

35L Assembly P/N	38005-35
70L Assembly P/N	38005-70
150L Assembly P/N	38005-150
Technical Data Sheet P/N	L3800

### **REPLACEMENT VALVES**

#### MARTIN® HURRICANE VALVE

Valve Assembly P/N	38071
Operator Manual P/N	M3737

#### MARTIN® TYPHOON VALVE

Valve Assembly P/N	38071-FD
Operator Manual P/N	M3813

### SMART<sup>™</sup> SERIES NOZZLES

#### MARTIN<sup>®</sup> SMART<sup>™</sup> SERIES JET NOZZLE

Straight Nozzle Assembly P/N	39185S
Replacement Straight Nozzle P/N	39184S-NW
Y-Pipe Nozzle Assembly P/N	39185Y
Replacement Y-Pipe Nozzle P/N	39184Y-NW
Technical Data Sheet P/N	L3986

### **ACCESSORIES**

#### MARTIN® AIR CANNON CONTROLLER

Single Circuit	
Assembly P/N	38902
w/20 Amp output relay	38902-20
Technical Data Sheet P/N	L3880
Multiple Circuit	
Assembly P/N	38901
Technical Data Sheet P/N	L3873

#### RETRACTABLE NOZZLE 360° Nozzle Assembly P/N 38984

**MARTIN® SMART SERIES** 

	00001
Replacement Nozzle P/N	38983-NW
Technical Data Sheet P/N	L3935

#### MARTIN® THERMO SAFETY SHIELD

4-in. Threaded Assembly P/N	38189-4
4-in. Plain Assembly P/N	38189-4PE
Technical Data Sheet P/N	L3622





#### **GLOBAL LOCATIONS**



#### MARTIN ENGINEERING AUSTRALIA PTY LTD (HEAD OFFICE)

102 Christensen Road South Stapylton QLD 4207 + 61 1300 627 364 salesau@martin-eng.com www.martin-eng.com.au



Part No. L3748-AU-10/21