


CONVEYOR PRODUCTS


CONTAIN • CONTROL • ADVANCE

L4119 UK









TRANSFER POINT SOLUTIONS

PERSONALISED TO MATCH YOUR CONVEYOR, YOUR MATERIAL AND YOUR PROCESS REQUIREMENTS.

(1) BELT CLEANING

Belt cleaners ensure minimised carryback, reduced unscheduled downtime and lower maintenance costs, as well as extending equipment life.

(2) BELT SUPPORT

For an effective, minimum-spillage transfer point, it is essential that the belt's line of travel is stabilised with proper belt support in the load zone.

(3) SEALING SYSTEM

A crucial requirement in any transfer point designed for reduced spillage and high efficiency is an effective sealing system at the edge of the belt.

(4) BELT TRACKING

Belt tracking must be controlled before spillage can be eliminated.

(5) TAIL PULLEY PROTECTION

Pulley protection ploughs are installed to remove lumps and stray objects before they can damage the pulley or belt.

(6) DUST MANAGEMENT

Airborne dust is a common problem in bulkmaterials handling operations. When both material spillage and airborne dust are controlled, the operation is cleaner, safer and more productive.

Martin Engineering offers a wide range of products and technologies, including those mentioned above, that reduce dust and spillage, boost flow, extend component life and reduce downtime, resulting in improved working environments and increased profitability. Please contact Martin for more details.

MARTIN® PRIMARY CLEANERS

As the first stage in a multiple cleaner system, the primary cleaner removes the majority of material stuck to the belt, leaving only a thin layer of sticky fines.

Primary cleaners are generally tensioned at low pressure against the belt. Low blade-to-belt pressure allows the primary cleaner to be positioned at a peeling angle against the belt. Using higher pressure at this angle could damage the belt, splice or cleaner itself.

Primary cleaners are typically installed on the face of the head pulley, just below the material trajectory. The cleaner should be constructed to avoid material build-up and installed so it is out of the way of the material stream.

SELECTION GUIDE

Required Data

- Belt width
- Head pulley diameter
- Belt speed
- Material characteristics
- Application temperature



Selection Process

- Use your conveyor's specifications for belt width and pulley diameter to select a primary cleaner in the Primary Cleaner Sizing Chart on the next page.
- 2. Check your selection against the recommended **maximum belt speeds** in the Primary Cleaner Sizing Chart on the next page.
- Use material characteristics and application temperature to identify the appropriate urethane blade in the chart on page 8.

Belt Width	Head Pulley Diameter — mm									
mm	180-250	300-400	450-560	600-760	810-970	1010-1170	1220+			
300-400	1	2	N/A	N/A	N/A	N/A	N/A			
400-500	1	2	3 or 4	5 or 6	N/A	N/A	N/A			
500-650	1	2	3 or 4	5 or 6	N/A	N/A	N/A			
650-800	1	2	3 or 4	5 or 6	N/A	N/A	N/A			
800-1000	1	2	3 or 4	5 or 6	N/A	N/A	N/A			
1000-1200	2	2	3 or 4	5 or 6	7	N/A	N/A			
1200-1400	2	2	3 or 4	3 or 4 5 or 6 7		7	8			
1400-1600	2	2	3 or 4	5 or 6	7	7	8			
1600-1800	2	2	3 or 4	5 or 6	7	7	8			
1800-2000	2	2	3 or 4	5 or 6	7	7	8			
2000-2200	N/A	3 or 4	3 or 4	5 or 6	7	7	8			
2200-2400	N/A	3 or 4	3 or 4	5 or 6	7	7	8			
2600-2800	N/A	N/A	N/A	N/A	7	7	8			
2800-3000	N/A	N/A	N/A	N/A	7	7	8			

PRIMARY CLEANER SIZING CHART

1 = Compact Cleaner

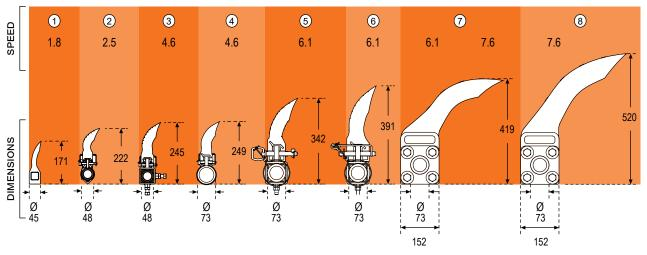
- 4 = QC1[™] Cleaner PD
- 5 = QC1[™] Cleaner HD Max
- 7 = SHD 600 Series Cleaner

- 2 = PV Cleaner 3 = QC1[™] Cleaner HD
- 6 = QC1[™] Cleaner XHD
- 8 = SHD 1200 Series Cleaner

Please note: Stainless steel mainframes and tensioners are available for corrosive environments.

PRIMARY CLEANER SCALE & BELT SPEEDS

Maximum Belt Speed by Categories: m/sec Blade Dimensions given in mm



In instances of conflict between size and speed, choose the larger size.

1



MARTIN® PV CLEANER

- Engineered to simplify blade service and reduce costs, the Martin[®] PV Cleaner provides quick and easy 'one-pin, no-tool' blade replacement.
- Aggressive angle of attack to the belt increases cleaning efficiency.
- 'One-pin' attachment means fast and easy maintenance, less downtime for blade service; no more fighting rusty bolts and no more lost fasteners



Martin[®] QC1™ Cleaner HD ③



Martin[®] QC1[™] MT Blade

MARTIN[®] QC1[™] HEAVY DUTY CLEANER & MARTIN[®] QC1[™] MT CLEANER

- Reduced maintenance effort. Fast replacement of the blade – no tools required, simply remove and reinstall a single lock pin.
- Even cleaning results. The blade with patented 'CARP' (Constant-Angle/Constant-Area Radial Pressure) design and the tensioners used provide efficient cleaning during the entire wear life of the blade, particularly with high belt speeds and/or mechanical joints.
- Robust and flexible design. The robust mainframe is reinforced with welded on sheet material. The aluminium seating of the blade ensures safe fixing to the mainframe.

The Martin[®] QC1[™] Cleaner with Metal Tipped Blade provides maximum durability and performance across a wide range of duties and applications. This sturdy cleaner features a tungsten carbide tip blade that lasts 2 to 3 times longer than conventional urethane blades.



MARTIN[®] QC1[™] XHD CLEANER

Engineered to preserve the cleaning edge from high belts speeds and multiple splices.

Patented 'CARP' (Constant-Angle/Constant-Area Radial Pressure) blade design maintains cleaning performance through all stages of blade life.

An aluminum extrusion in the belt cleaner blade base holds the cleaner snugly to the backbone.

Martin[®] QC1[™] Cleaner XHD (6)



MARTIN[®] SHD 600 & 1200 SERIES CLEANERS

Structural steel means no more bent mainframes, even with high tonnages and large lumps.

Massive urethane blades provide up to 305 mm of wear life.

Martin[®] SHD Cleaner and tensioner are designed together for effective cleaning and reduced service requirements.

Patented 'CARP' (Constant-Angle/Constant-Area Radial Pressure) blade design maintains cleaning performance through all stages of blade life.

SHD 600 Bllade



MARTIN® CLEANSCRAPE® CLEANER

The CleanScrape[®] Belt Cleaning System introduces a revolutionary innovation in belt cleaning technology.

- Efficient & effective performance
- Lower maintenance as compared to traditional cleaners
- · Safe for belts
- · Reduces operating costs

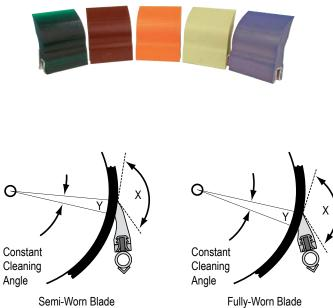
CleanScrape[®] is installed diagonally across the discharge pulley and forms a three-dimensional curve.

The cleaner incorporates a matrix of carbide tips and is tensioned across the belt in a specified angle. Despite an extremely low contact pressure between belt and cleaner, any stuck material is removed very efficiently.

Dimensions	ø Pulley dia. (mm)	Belt width (mm)
CSP S	300 - 550	400 - 1000
CSP M	550 - 900	500 - 1800
CSP L	900 - 1250	800 - 2400
CSP H	800 - 2000	1000 - 3000







Martin[®] CARP Blades are protected by U.S. Patent No. 4,917,231.

effectively remove any type of material carryback while protecting the belt and its splices.

Martin belt cleaner blades come in a large array of shapes, sizes and materials to most

Both metal and non-metal blades are available, including urethane, rubber, ceramic, mild and stainless steels and tungsten carbide.

Martin[®] CARP Blade Design

Patented Constant-Angle/Constant-Area Radial Pressure blade design ensures uniform contact throughout the life of the blade. This allows the tensioner to maintain proper tension ensuring maximum cleaning efficiency at all times.

Color	Application Description	Typical Materials	Temperature Range
Orange (blank or OR)	Standard Martin [®] Urethane is suitable for most applications, including abrasive conditions and exposure to solvents or oil.	Bauxite, coke, coal, refuse, steel/ore, etc.	–30° to 70°C
Brown (BR)	Chemical-Resistant Urethane provides improved resistance to chemicals and reduced water absorption in high-moisture environments.	Limestone	–40° to 70°C
Green (GR)	High-Temperature Urethane withstands exposure to intermittent temperatures of up to 177°C.	Clinker	–40° to 150°C
Clear (CL)	Low-Rigidity Urethane is ideal for dry products such as sand and gravel.	Gravel, dry sand	–40° to 70°C
Navy Blue (NB)	Low-Adhesion Urethane is ideal for sticky or tacky materials.	Cement, glass, wood chips	–30° to 70°C

SELECTION GUIDE

CONVEYOR PRODUCTS SECONDARY BELT CLEANERS

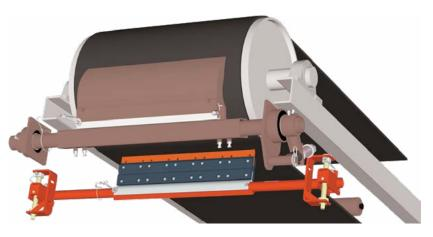
MARTIN® SECONDARY CLEANERS

Installed at the point where the belt is leaving the discharge pulley, a secondary cleaner removes residual fines that remain on the belt past the primary cleaner.

Its location is typically close enough to the material trajectory that the residual material will return to the main stream.

Additional tertiary cleaners can be installed to provide final cleaning. These cleaners can be the same model as the secondary cleaner, or a different design to allow efficient cleaning and maintenance within the available space.

As these cleaners are typically installed away from the pulley, they should be placed at or near a point where the belt is against a roller. This firm support prevents the cleaning pressure from distorting the belt line and reducing cleaning efficiency.



REMARKS

- Check your conveyor's belt speed against the specifications listed for the secondary cleaners in the table below.
- If your belt features multiple mechanical splices, or a mechanical splice in poor condition, avoid using tungsten carbide blades as rapid wear or damage to both blade and splice may result.


		Handles	Available Blade Materials								
Belt Cleaner	Max Belt Speed m/sec	Reversing Belts & Rollback	Stainless Steel	Tungsten Carbide	Urethane						
DT2S Reversing Cleaner	4.6	х	х	х	х						
SQC2S [™] Cleaner	5.1	х	х	х	х						
CleanScrape® Secondary Cleaner	5/3*	х	х	х							
DT2H Reversing Cleaner	6.1	х		х	х						


APPLICATION SPECIFICATIONS

* 5 m/s for vulcanized splices and 3 m/s for mechanical splices

Please note: Stainless steel mainframes and tensioners are available for corrosive environments.

CONVEYOR PRODUCTS SECONDARY BELT CLEANERS





Martin[®] DT2S[™] Reversing Cleaner

MARTIN[®] SQC2[™] & SQC2^{™M} MINI CLEANER

Individually-cushioned tungsten carbide blades provide effective cleaning without risk to belt, splice or blade. Rubber blade buffers cushion the impact of each blade individually, maintaining consistent cleaning pressure. Blade cartridge allows quick and easy removal of all blade segments for rapid return to service. Compact design allows installation in tight spaces while narrow profile resists material build-up.

- Acid-resistant tips available.
- Blade buffers available in molded rubber and flame-retardant rubber.

MARTIN® DT2S REVERSING CLEANER

Slide-in/slide-out belt cleaner blade cartridge allows quick and easy blade service that minimises conveyor downtime. Even when the cleaner is encrusted with material, one half of the split frame can be removed to allow a blade change.

Effective belt cleaning reduces plant clean-up chores and prolongs life of conveying equipment.

Can be installed on conveyors that roll back or run in two directions.

Lean profile minimises space requirements, allowing installation in spaces as narrow as 178 mm

CONVEYOR PRODUCTS SECONDARY BELT CLEANERS



Cleanscrape® Secondary Cleaner

CLEANSCRAPE® SECONDARY CLEANER

The CleanScrape[®] Secondary Cleaner is an all stainless steel assembly featuring independent 152 mm wide blades with carbide tips. Each tip is supported on spring-loaded arms at both ends. The load springs allow independent blade rotation back and forward as well as up and down.


- Optimum cleaning results
- "Free flow" design allows for material to pass through arms
- · Low blade-to-belt pressure
- Handles reversing belts and belt
 rollback without damaging belt
- · Easy cartridge removal
- Easy adjustment of cleaning pressure

 $\left| 1 \right|$


CONVEYOR PRODUCTS SPECIALTY BELT CLEANERS



Martin[®] Washbox[™] Cleaning System



Martin® High Temperature Cleaner



MARTIN[®] WASHBOX[™] CLEANING SYSTEM

Installed as a secondary cleaner along the conveyor's return run, the Martin[®] Washbox[™] Cleaning System provides the ultimate in belt cleaning technology. Each Martin[®] Washbox[™] Cleaning System can be custom-engineered to match your cleaning requirements.

Martin[®] Washbox[™] Spray Wash Systems are designed for use in applications where the conveyor belt must be very clean. As the belt enters the Washbox[™] a set of return idlers stabilise the belt. A spray bar uniformly sprays the belt with water.

The dual secondary belt cleaner removes most of the material from the belt. The remaining material is removed by the third secondary belt cleaner.

MARTIN[®] HIGH TEMPERATURE CLEANER

All-steel construction allows the Martin[®] High Temperature Cleaner to withstand temperatures up to 315°C.

Overlapping stainless steel or tungsten carbide blades on coil spring arms provide effective cleaning.

MARTIN® BRUSH CLEANER

The MARTIN[®] brush cleaner, either on its own or in combination with other cleaners, removes material residues from conveyor belts and therefore prevents the formation of dust and accumulations of material along the belt conveyor system.

Martin[®] Bru1sh Cleaner

CONVEYOR PRODUCTS TENSIONERS



Martin[®] Twist[™] Tensioner

MARTIN[®] TWIST[™] TENSIONER


The Martin[®] Twist[™] Tensioner can be used on either primary cleaners or secondary cleaners.

Rubber element maintains cleaning pressure with minimal belt cleaner re-tensioning required.

Tensioner allows mechanical splices to pass without damage.

If blades pull through, the tensioner's coupling rolls over, releasing pressure and reducing the risk of harm to personnel or equipment.

Light aluminum housing and fully enclosed design keeps the tensioner mechanism clean.



Martin[®] Spring Tensioner XHD

MARTIN® XHD SPRING TENSIONERS

XHD spring tensioners provide effective cleaning pressure while cushioning splice shock to prevent damage and proficient tensioning for extra heavy-duty belt cleaners while standing up to tough conditions.



Martin[®] Air Tensioner

MARTIN® AIR TENSIONERS

Air Tensioners use the resilience of an air spring to cushion impact.

Several mounting options available.

CONVEYOR PRODUCTS

ACCESSORIES



Martin[®] Inspectin Doors

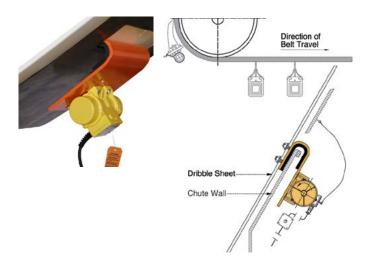
MARTIN® INSPECTION DOOR

Latch handle folds down, so door stands only 57 mm high. With handle standing, door is 104 mm high.

Suitable for service temperatures up to 204° C continuous or 232° C intermittent.

Also available with integral guard screen.

Round doors available in 3 sizes.



Martin[®] Vibrating Dribble Chute

MARTIN® VIBRATING DRIBBLE CHUTE

Prevents material accumulations from clogging chute and burying cleaners. Low-friction lining promotes material flow without accumulation.

Rubber-lined bracket transfers vibration to liner without metal fatigue. Martin[®] electric vibrator provides durable performance.

CONVEYOR PRODUCTS BELT SUPPORT

MARTIN® BELT SUPPORT SOLUTIONS

Like the construction of a building, the construction of an efficient conveyor system begins with a solid foundation. In a building it's the footings. In a conveyor system it's the belt line.

A stable belt will absorb loading-zone impact, eliminate sag and prevent material entrapment. For an effective, minimum-spillage transfer point, the belt's line

of travel must be stabilised with proper belt support in the load zone.



Martin® Impact Cradle

MARTIN® IMPACT CRADLES

Installed under a belt conveyor loading zone, Martin[®] Impact Cradles absorb the force of falling material to prevent damage to the belt and structure. The impact cradles stabilise the belt line and prevent material escape

- Rugged, durable bars are composed of a top layer of low friction UHMW and a lower layer of energy-absorbing foam rubber.
- Each impact bar is reinforced with a bed of steel channels.
- Wings adjust to match any standard trough angle for easy installation.

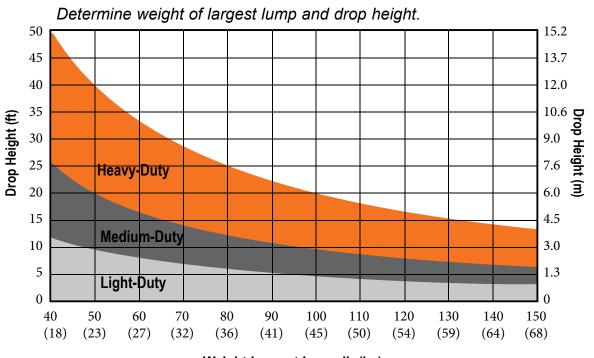


Martin[®] Trac-Mount[™] design incorporates impact bars mounted on sliding sleeves to reduce maintenance.

CONVEYOR PRODUCTS

BELT SUPPORT


SYSTEM SELECTION GUIDE



Weight Largest Lump Ib (kg)

Code		L	М	Н			
Rating		Light-Duty	Medium-Duty	Heavy-Duty			
Impact	(lbf.)	< 8,500	< 12,000	< 17,000			
Force	(kN)	< 35	< 53	< 76			
My H (rof)	lbft.	< 200	< 1000	< 2000			
W x H (ref.)	kg-m	< 28	< 138	< 277			

CONVEYOR PRODUCTS BELT SUPPORT



MARTIN® HIGH-SPEED IMPACT CRADLE

Designed and engineered for high speed / high tonnage belts, Martin[®] High Speed Impact Cradles provide belt support at transfer points where belt speeds exceed the operating limits of ordinary impact bar belt support cradles.

Martin® High-Speed Impact Cradle

MULTIPLE-CRADLE SYSTEMS

It is often appropriate to install combination systems, incorporating both impact-absorbing cradles and seal-support cradles. As many impact cradles as necessary should be installed to support the belt to the end of the impact zone. Side-seal support cradles then complete the system over the distance required to stabilise the load in the skirted area.

These systems provide an efficient way to combine optimum belt support with maximum cost-efficiency in system construction and power consumption.

Multiple-Cradle Systems

CONVEYOR PRODUCTS

BELT SUPPORT



Martin® Slider Cradle

MARTIN® SLIDER CRADLE

Installed under the skirtboard of a transfer point, Martin[®] Slider Cradles support the edges of the belt to eliminate sag. These cradles prevent transfer point spillage by stabilizing the belt's path and allow the effective sealing of the belt edge. Cradles are available with high-performance UHMW or stainless steel bars to match application requirements.

- Martin Engineering recommends the installation of a Martin[®] Trac-Mount[™] Idler set before and after each cradle.
- Slider Cradles support belt edges, allowing for the effective seal of a stable belt path.
- Slider Cradles protect the belt by eliminating pinch points where trapped material can gouge the belt.
- Unique 'box' design of UHMW bar allows use of both top and bottom surface for double the life.
- To compensate for wear, adjust cradle easily with hand tools – a simple bar change without system disassembly.
- Slider Cradles adjust to fit any trough angle.

Options available to meet application requirements

MARTIN® IDLER CONVERSION KIT

A simple retrofit links 2 or more troughing idler frames, replacing the wing rollers with Martin[®] Slider bars. Uses existing idler frames and centre rollers.



Martin® Idler Conversion Kit


2

CONVEYOR PRODUCTS SEALING SYSTEMS

The goal of any sealing system is to keep dust and fines from escaping. No sealing system can withstand prolonged pressure from the material load. An effective sealing system incorporates multiple components to not only prevent spillage, but also protect the system from material-load forces.



Martin[®] Double Skirting



MARTIN[®] APRONSEAL[™] DOUBLE SKIRTING

The Martin[®] ApronSeal[™] Double Skirting is a primary and secondary sealing strip in a dual-sided single elastomer.

- · Provides effective sealing on higher speed belts.
- Offers dual life—can be flipped over and used.
- 70 Shore D durometer rubber composite offers good chemical resistance and low-abrasion index characteristics.
- Available in continuous lengths up to 90 m.
- Applicable on 0° 45° troughing angles.



Ta Ta

Martin[®] External Wear Liner



Installed outside conveyor transfer point skirtboards, Martin[®] External Wear Liner Retrofit Kit is an economical upgrade that improves skirtboard sealing and prevents spillage. It can be used on new installations or to upgrade systems utilizing Martin[®] ApronSeal[™]. Wearliners can typically be installed without requiring work inside the chute or interfering with existing chute supports.

CONVEYOR PRODUCTS SEALING SYSTEMS

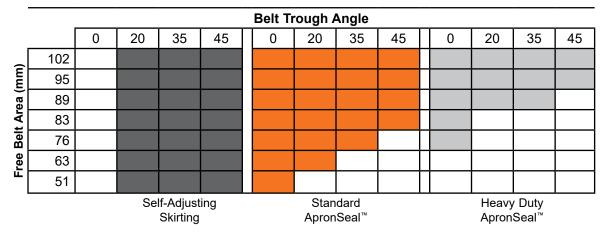



MARTIN® SELF ADJUSTING SKIRTING

Self-adjusting skirting system rides the belt to create an effective seal automatically. Requires only 152 mm clearance and only 38 mm free belt area for sealing. Also available in Urethane XHD profile.

Martin[®] Self Adjusting Skirting

Sealing Systems Application Selection Guide





Martin[®] Tail Sealing Box

MARTIN® TAIL SEALING BOX

Forms an effective seal at entry point of transfer point loading zone to prevent material roll-back off the conveyor. Keeps material on the belt and off the floor, protecting critical moving parts and components. Back seal clamps are mounted on the outside for ease of service, but the sealing strip lies on the inside for effective sealing.

CONVEYOR PRODUCTS BELT TRACKING

Martin Engineering's belt alignment products provide immediate, continuous precision adjustment that keeps conveyor belts perfectly tracked, even withstanding the stress caused by wider, thicker belts carrying heavier loads at high speeds.

Martin[®] belt tracking products prevent edge damage, extend belt life, reduce spillage and minimize wear and tear on equipment.

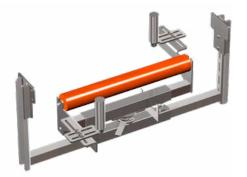


Before spillage can be eliminated, belt tracking must be corrected. Keeping a belt running in alignment also reduces belt edge damage and maintenance expenses. With proper belt training devices, mistracking can be controlled or even eliminated.

MARTIN[®] TRACKER™

Provides immediate, powerful and continuous steering to correct a belt's path, preventing spillage, equipment damage and the need for repairs. Systems for offset idlers are available. Four duty ratings available to meet material handling needs.

Martin[®] Tracker Lower Unit



Martin® Tracker Reversing

MARTIN[®] TRACKER™ REVERSING

The Martin[®] Tracker[™] Reversing provides immediate, continuous, precision adjustment of hard-to-track reversing conveyors. It effectively centres the belt regardless of the direction of travel. The Tracker[™] reduces edge damage, prevents spillage and extends belt life **CONVEYOR PRODUCTS**

BELT TRACKING

SELECTION GUIDE

Des	sign	Mini	Ba	sic	Heavy	/-Duty	Monster						
Belt width	- (41142-											
(mm)	Part no.	0405XXMI	0609XXBA	1013XXBA	1013XXHD	1417XXHD	1417XXMO	1820XXMO					
400 -	- 500												
500 -	1000												
1000 -	- 1400												
1400 ·	- 1800												
1800 - 2200													
Belt speed		<= 1.5 m/s	<= 3.	5 m/s	<= 4.	0 m/s	<= 5.0 m/s						

The different Martin[®] Tracker[™] belt tracking systems are selected according to belt width and belt speed.



MARTIN® ROLLER TRACKER

- Superior bearings used for superior quality
- Polyurethane lagging improves durability
- Suitable for reversing applications
- Maximum belt speed 5 m/sec.

Martin[®] Roller Tracker

23

4

CONVEYOR PRODUCTS TAIL PULLEY PROTECTION

As a conveyor belt returns from the head pulley to the loading zone, it passes around the tail pulley. Occasionally, the inner side of the returning belt will carry unwanted material into the tail pulley and cause permanent damage. To guard against this possibility, tail pulley protection ploughs should be installed.



Martin[®] Torsion VPlow

MARTIN® TORSION VPLOW

The Martin[®] Torsion VPlow is mounted with a unique suspension that allows it to rise and fall with fluctuations in belt tension and travel. This makes it self-adjusting for effective cleaning in all stages of blade wear.

Can be used on belts with belt speeds up to 4,6 m/sec. Arms provide self-adjusting action for effective cleaning in all stages of blade wear.



Martin[®] Diagonal Plow

MARTIN® DIAGONAL PLOW

For tail protection on reversing belts, specify the Martin® Diagonal Plow. Hung from brackets on both sides of the conveyor, the Martin® Diagonal Plow floats on the belt surface to remove material without needing adjustment. The sturdy PU blades with 90 Shore A hardness provides 1.5 in. (38 mm) of wear in service temperatures to 121°C and belt speeds up to 4.6 m/sec.

Alternatively, rubber blades can be supplied.

UNDERSTANDING DUST MANAGEMENT

The amount of dust generated by a material handling system is governed by the relationship of three characteristics. The amount of **Dust Generated** is proportional to the **Air Velocity** divided by the factors of **Particle Size** and **Material Cohesiveness**, as shown in the equation below.

> DUST GENERATED

AIR VELOCITY

PARTICLE SIZE • COHESIVENESS

[A] INCREASE MATERIAL COHESIVENESS

Increasing the cohesiveness of a material makes it harder to separate out individual particles. Particles remain in the body of material and avoid becoming airborne.

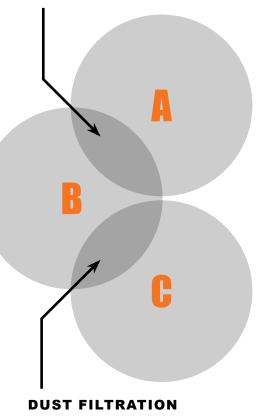
[B] INCREASE PARTICLE SIZE

Larger particles are heavier, making them harder for moving air to pick up. If picked up, these particles will fall out of the air more quickly.

[C] MINIMIZE AIR VELOCITY

Dust travels in the air stream, so it stands to reason that if air is controlled, dust can be managed. By reducing air velocity, airborne particles can fall back into the material stream.

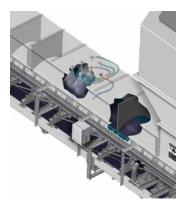
DUST SUPPRESSION



THREE METHODS OF DUST MANAGEMENT

Any of the three characteristics of dust can be altered to minimize the amount of dust generated. Most dust management solutions target one or more of these characteristics.







CONTAINMENT

Minimize Air Velocty

Enclosing airborne dust with an effectivelydesigned transfer chute reduces air velocity by minimizing air drawn into the transfer point, sealing leaks that allow dust to escape, and allowing particles time to settle out of the air.

DUST SUPPRESSION

Increase Material Cohesiveness + Increase Particle Size

Dust-suppression systems increase the weight and cohesiveness of dust by combining the particles with droplets of fluid. This prevents particles from becoming airborne and encourages the airborne particles to fall back into the material stream.

AIR FILTRATION

Increase Particle Size + Minimise Air Velocity

Air filtration systems minimise air velocity by pulling air and dust out of the materialhandling system. They also increase the particle size of airborne dust by forcing particles to agglomerate before being deposited back into the material stream.



Air Cleaner with PowerCore® filters

MARTIN® AIR CLEANER

Filters dust-bearing air at transfer point without the ductwork or large fans of central 'baghouse' systems; returns material to stream. Compact filter replacement is simple – all filter media is changed from the 'clean side' and no confined space permit is required.

Application guidelines:

- · Use to replace 'bag house' or central collectors
- · Material is returned to material flow
- · Moisture addition is not allowed
- · Containment is required
- Applicable in hazardous (explosive) environments





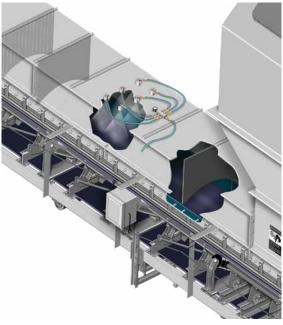
MARTIN® DUST BAG

Allows positive pressure to escape while removing particles from air. Controls dust without power; self-cleans by collapsing when air flow stops. Dust bag must be the easiest path for air to escape the transfer point; effective containment including curtains is a must.

Application guidelines:

- No power consumption
- · No water addition is desired
- · Use when creating a passive path for air to flow
- · Containment is required
- · Applicable in hazardous (explosive) environments

Martin[®] Dust Bag





Fog-like mist provides effective, singlesite, lowmoisture dust suppression without any chemicals.


Application guidelines:

High-pressure spraying systems bind dusts emanating at bulk material transfers points very efficiently. The nozzles are mounted inside of the enclosures, so that the fine drops of water combine effectively with the dust particles.

Single-substance spraying systems do not require compressed air. Water and if necessary agents are brought to a high pressure by a positive displacement pump, which results in a very fine drop spectrum at the spray nozzles



Martin[®] Fog Systems



MARTIN® DUST CURTAINS

Installed near the end of the transfer point chute enclosure, Martin[®] Dust Curtains slow loading zone airflow to allow airborne dust to settle back into the belt cargo. Rugged solid or slit 6 mm rubber construction provides extended service in tough conditions. Curtains bolt into steel frame for simple replacement.

6



		 	 				 	 		 						_	_			_	
-																					
							 			 			 							_	
							 				 									_	
-		 	 				 	 		 						-	_			-	
			 				 									_	_				
-																				_	
	-			 			 			 			 			_				_	
							 			 	 									_	
																				_	
	-			 												_				_	
]]]]]]	
L					l																

PRIMARY CLEANERS

Martin® PV Cleaner

Assembly P/N	PV1S
Blade P/N	PV-XXXXXXXX
Technical Data Sheet	L3736

Martin[®] QC1[™] Cleaner HD

Assembly P/N	35382					
Blade P/N	35381					
Technical Data Sheet	L3370-07					

Martin[®] QC1™ MT

Assembly P/N	QC1H					
Blade P/N	QC1HC					
Technical Data Sheet	L3823					

Martin[®] QC1[™] Cleaner XHD

Assembly P/N	35899
Blade P/N	35897
Technical Data Sheet	L3501

Martin® SHD 600 & 1200 Series Cleaners

Assembly P/N	41046
600 Series Blade P/N	35522
1200 Series Blade P/N	41047
SHD Turnbuckle Tensioner P/N	35600
SHD Spring-Link Tensioner P/N	35978
Technical Data Sheet	L3439

CleanScrape® Primary Cleaners

Assembly P/N	C1CX
Blade P/N	C1CBCX
Technical Data Sheet	L4040

SECONDARY CLEANERS

Martin[®] SQC2™ CLEANER

Assembly P/N	41605
SQC2S™ Blade P/N	SC-10002
Rubber Buffer P/N	SC-10001
Technical Data Sheet	L3686

Martin[®] SQC2[™] CLEANER MINI

Assembly P/N	41641
SQC2S™ Blade P/N	SCM-10002
Rubber Buffer P/N	SCM-10001
Technical Data Sheet	L3686

Martin® DT2S Reversing Cleaner

Assembly P/N	DT2S
Reversing Blade P/N	31104
Cartridge P/N	DT2SC
Spring Tensioner P/N	37707
Air Tensioner P/N	37707-A
Technical Data Sheet	L3685

CleanScrape® Secondary Cleaner

Assembly P/N	C2C1S
Blade P/N	C2CB1
Technical Data Sheet	L4129-10/19

SPECIALTY CLEANERS

Martin[®] Brush Cleaner

Brush Assembly P/N	41580
Replacement Brush Segment P/N	41586

Martin[®] High Temperature Cleaner

Assembly P/N	21042
Tungsten Carbide Blade P/N	27924
Stainless Steel Blade P/N	16960
Technical Data Sheet	L3370-12

Martin® Washbox Cleaning System*

Dual Belt Cleaner Assembly P/N	WBPXX
Single Belt Cleaner Assembly P/N	WBSCPXX
Technical Data Sheet	L3780

TENSIONERS

Martin[®] Twist[™] Tensioner

Single Tensioner P/N	38850
Dual Tensioner P/N	38850-2
Technical Data Sheet	L3314

Martin[®] Spring Tensioner

Tensioner P/N	38180
Dual Tensioner P/N	38180-2
Technical Data Sheet	L3370-16

Martin® Air Tensioner

Tensioner P/N	32745
Dual Tensioner P/N	32745-2R
Technical Data Sheet	L3370-16

ACCESSORIES

Martin® Inspection Doors

Steel Door P/N	CYA-XXXX
Rubber Door P/N	CYAR-XXXX
Extended-Height Steel Door P/N	CYAE-XXXX
Round Steel Door P/N	CYARD-XXXX
Technical Data Sheet	L3432

Martin[®] Vibrating Dribble Chute

Vibrating Dribble Chute P/N	31546
Overload Protection P/N	31546-OL
Dribble Sheet Liner P/N	31494-XXXXXX
Technical Data Sheet	L3370-14

BELT SUPPORT

Martin[®] Impact Cradle LD & MD

Medium Duty P/N	36318
Light Duty P/N	36010
Replacement Bar (UHMW)	39102
Standard Bar Length	1220 mm
Top Cover Material	UHMW

Martin[®] High-Speed Impact Cradle

P/N	HSRC
-----	------

Martin® Slider Cradle

P/N	30970
Replacement bars P/N	31275
Standard Bar Length	1220 mm
Bar Material	UHMW Polyethylene

Martin[®] Idler Conversion Kit

P/N	37135
Bar Material	UHMW Polyethylene

SEALING SYSTEMS

MARTIN[®] ApronSeal[™] Skirting

Sealing System Selection Guide	L3636
Single Skirting P/N	100724
Single Skirting HD P/N	100723
Double Skirting P/N	100873
Double Skirting HD P/N	100861
Material Durometer	60 or 70 (standard)
Continuous lengths	90 m
Trough Range	0° to 45°
Clamp Options	standard, low-profile, heavy- duty, quick release

Martin® External Wear Liner

P/N 38481

MARTIN® Self Adjusting Skirting HD

P/N	37911
Replacement Rubber P/N	37911-R
Continuous Lengths	30 m
Min. belt edge requirement	30 mm

MARTIN® Self Adjusting Skirting XHD

P/N	37911
Replacement Rubber P/N	37911-R
Continuous Lengths	30 m
Min. belt edge requirement	30 mm

MARTIN® Tail Sealing Box

P/N 33268

BELT TRACKING

MARTIN® Tracker™

Standard P/N	41142-BA
Heavy Duty P/N	41142-HD
Extra Heavy Duty P/N	41142-MO

MARTIN[®] Tracker[™] Reversing

Lower Standard P/N	41143-B
Lower P/N	41143-HD

MARTIN® Roller Tracker

P/N	MRT
Max. Belt Speed	5 m/s

TAIL PULLEY PROTECTION

MARTIN® Torsion VPlow

P/N	28488
Rubber Blade P/N	28496
Urethane Blade P/N	28812
Max. Belt Speed:	4,6 m/s
Blade Material:	Rubber or Urethane

MARTIN® Diagonal Plow

P/N	22662
Rubber Blade P/N	24112
Urethane Blade P/N	25403
Max. Belt Speed:	4,6 m/s
Blade Material:	Rubber or Urethane

DUST MANAGEMENT

MARTIN® Dust Bag

P/N Ø 610 mm	34840
P/N Ø 305 mm	34839
Technical Data Sheet	L3298-07

MARTIN® Air Cleaner

P/N	41730
Technical Data Sheet	L3906-02





GLOBAL LOCATIONS



MARTIN ENGINEERING LTD

The Tangent Hub, Unit 33, Weighbridge Rd, Shirebrook, Mansfield, NG20 8RX, UK Tel.: +44 (0)1159 464746 Fax: +44 (0)1159 465550 info@martin-eng.co.uk www.martin-eng.co.uk

Part No. L4119-05/20