TECHNICAL DATA SHEET



Cougar[®] Vibrotor™ CCR Vibrator

This simple, long-lasting <u>Cougar[®] Vibrotor[™] CCR Vibrator</u> provides effective high-frequency vibration at an economical price. Apply to hoppers, bins, railcars, chutes, molds, screens, and tables to keep materials flowing as they should. Also great for use in pre-cast concrete applications.



CCR Vibrator with Standard Cradle Lug Bracket

BENEFITS

• Unique

Generates multiple vibrations on each orbit.

- Bearing-Free Design Eliminates wear problems and extends service life.
- Portable or Permanent Mount
 Portable mount CCR models have mounting options for
 weldable cradle lug brackets, cradle lug weld mounts, or
 cradle lug clamp mounts. DVR models have bolt holes for
 direct mounting.

SPECIFICATIONS

Model	P/N	Unbalance Ib–in. / kg-mm		
CCR-4400	29725	0.441	5.1	
CCR-5500	28848	1.262	14.5	
CCR-6500	29905	2.344	27.0	

PERFORMANCE DATA

	20 psi (1.38 bar)		40 psi (2.76 bar)			60 psi (4.14 bar)		80 psi (5.52 bar)			Max. lb (kg)		
Model	Speed VPM	Force lb (kg)	Flow cfm (L/min)	Speed VPM	Force Ib (kg)	Flow cfm (L/min)	Speed VPM	Force Ib (kg)	Flow cfm (L/min)	Speed VPM	Force Ib (kg)	Flow cfm (L/min)	material in slope of bin*
CCR-4400	7200	649 (294)	35 (991)	11,500	1655 (751)	53 (1501)	13,500	2281 (1035)	65 (1841)	15,000	2816 (1277)	73 (2067)	28,160 (12,773)
CCR-5500	6600	1560 (708)	32 (906)	10,000	3582 (1625)	42 (1189)	12,500	5596 (2538)	55 (1558)	14,000	7020 (3184)	58 (1643)	70,200 (31,843)
CCR-6500	5800	2238 (1015)	25 (708)	8500	4806 (2180)	35 (991)	10,700	7616 (3455)	44 (1246)	12,500	10,395 (4716)	50 (1416)	103,950 (47,152)

* Rule-of-thumb vibrator sizing: One pound of vibrator force for every ten pounds of product in the sloped section of the bin content. Mount vibrator as close as possible to material outlet. Reinforce mount area to prevent flexure of bin wall at mount location.

Problem Solved[™] GUARANTEED!

TECHNICAL DATA SHEET

DIMENSIONS - IN.

Model	Α	В	С	D	Е	F	G	H*	J**	K‡
CCR-4400	7.17	5.51	6.89	N/A	3.54	2.50	N/A	N/A	N/A	0.50
CCR-5500	9.63	9.50	6.75	N/A	3.15	4.13	N/A	N/A	N/A	0.50
CCR-6500	9.63	9.50	6.75	N/A	3.15	4.13	N/A	N/A	N/A	0.50

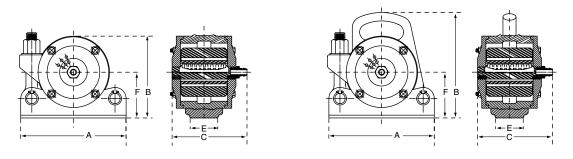
*Bolt size.

**Quantity of bolts Required

‡ Hose I.D. Size

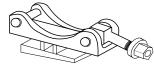
CCR-4400

CCR-5500, 6500

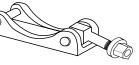


CRADLE LUG MOUNTS

Model	Wedge Mount	Clamp Mount	Standard	Bolt Mount	
CCR-4400	n/a	n/a	29734	n/a	
CCR-5500	29551	22817	28732	221151	
CCR-6500	29551	22817	28732	221151	









Martin Engineering USA One Martin Place Neponset, IL 61345-9766 USA 800 544 2947 or 309 852 2384 Fax 800 814 1553 www.martin-eng.com

COMPANY WITH QUALITY SYSTEM CERTIFIED BY DNV = ISO 9001:2008 =

Problem Solved™ GUARANTEED!

Form No. L2581-09/12 © Martin Engineering Company 2002, 2012