




POWERFUL, SAFE & EFFICIENT POWER TO PUT MATERIALS IN MOTION

L3748UK



# CONSEQUENCES OF POOR MATERIAL FLOW

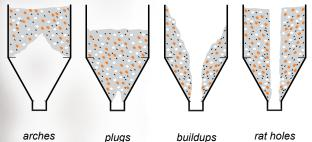
# CHOKED PRODUCTION REDUCED OUTPUT STRANGLED EFFICIENCY MISSING MATERIAL INCREASED MAINTENANCE MISSED OPPORTUNITIES LOST PROFITS



### **SOLVING PROBLEMS IN MATERIAL FLOW**



Hammering on the bin or chute wall leads to damage to the wall surface, often called "hammer rash."



arches

buildups

Problems in material flow can bring an operation's efficiency and productivity to a halt. Hang-ups in storage systems and accumulations in process vessels choke material flow while bottlenecks create costly reductions in equipment and process performance. Poor material flow raises maintenance expenses and drags profits down.

Martin® Air Cannons supply a quiet but powerful release of compressed air that dislodges buildups and enhances the flow of bulk materials, to improve efficiency and maintain profitability.

Since 1974, Martin<sup>®</sup> Air Cannons have been used around the world to prevent buildups and improve material flow. Martin Engineering remains the leader in the application of air cannon technology to overcome bottlenecks and boost the movement of material through high-capacity vessels.





## **MARTIN® HURRICANE**

### **MARTIN® HURRICANE AIR CANNON**

Positive-acting, centrally-located valve design represents state-ofthe-art engineering, with most direct air path, maximum force output, minimal air consumption, smallest footprint, and simplest installation.

- **Positive Action, High Output:** Maximum discharge strength from high velocity output with half the air volume, for highly effective discharge and reduced operating costs.
- **Improved Safety:** Discharge requires positive signal from solenoid, eliminating the risk of accidental firing.
- Allows Longer Air Lines: Positive-acting valve allows control solenoid to be positioned as far as 60 m from the tank, keeping solenoids away from harsh conditions and difficult service.

### **ONE-STEP MAINTENANCE**

The design of the Martin<sup>®</sup> Hurricane Air Cannon allows for simple maintenance. The complete valve assembly can be removed in one easy step, working from one side of the tank.

It can be replaced within minutes to keep your process running. There is no need to ever remove the tank from the vessel for service.









## MARTIN® TYPHOON

### **MARTIN® TYPHOON AIR CANNON**

Hybrid design combines minimal one-line plumbing with compact, powerful, and efficient centrally-located valve.

### **TECHNOLOGICAL HYBRID**

The hybrid design of the Martin<sup>®</sup> Typhoon Air Cannon offers an improvement on negative-pressure firing systems by combining the simple one-line plumbing of traditional valve design with the power, efficiency, and ease of maintenance of advanced internal valve design.

- **Minimal Plumbing:** Requires only one air line to fill tank and trigger valve.
- Outstanding Performance, Modest Price: Negative-pressure firing and the most direct air path provides effective performance in challenging applications with limited budgets.

### **ONE-STEP MAINTENANCE**

The complete valve assembly can be removed in one easy step, working from one side of the tank, and replaced within minutes to keep your process running. There is no need to ever remove the tank from the vessel for service.







## **UNDERSTANDING VALVE DESIGN**

Martin Engineering offers a full line of air cannon technologies; representing both established traditional designs and the latest leading-edge innovations in valve design, as well as hybrid and multiple-valve technologies.

This matrix provides an overview of the range of valve designs and air cannons available from Martin Engineering.



### **POSITIVE-PRESSURE FIRING**

Requires pulse of air to trigger discharge, eliminating unintentional firings due to drops in pressure.

### **CENTRAL VALVE DESIGN**

Compact, powerful, and efficient, the complete valve assembly is centrally housed within the tank.

### **MARTIN® HURRICANE**

Most direct air path, maximum force output, minimal air consumption, smallest footprint, simplest installation, and one-step maintenance.

See page 4



martin



### **NEGATIVE-PRESSURE FIRING**

Minimal plumbing requires only one line of air to fill tank and trigger valve.

### **MARTIN® TYPHOON**

Hybrid design combines minimal plumbing with the most direct air path and maximum force output of centrally-located Hurricane valve technology.

martin

C

See page 5



## **MARTIN® 6 PACK PROGRAM**

### FACTORY WARRANTIED AIR CANNON VALVES

Buy a "**6 pack**" of **Hurricane** or **Typhoon** replacement valves to stock on your shelf. **Guaranteed** against defects, new valves carry the **full factory warranty**.

Your 6 pack comes in a standard pallet-sized container for easy handling and storage.

- 10-minute change out
- Stock only one part in your warehouse
- Have an easy replacement process by using our purpose built container
- Save up to 20%
- Martin<sup>®</sup> Factory-Direct New Tool Guarantee





## **STEPS TO REPLACING A VALVE**









1. De-energize air cannon from source and discharge the tank



2. Remove valve from tank



3. Replace old valve with Martin® Factory Direct Air Cannon Valve from "6 Pack"



4. Install replacement valve body on tank



5. Reconnect air lines, pressurize, test fire

\*See operator manual for complete instructions.

## **RETROFIT VALVES**



### **MARTIN® PASSPORT RETROFIT VALVE\***

The Martin<sup>®</sup> Passport Retrofit Valve allows for upgrades in air cannon technology without the need to remove the tank. The Passport Retrofit Valve works with any makes or models of air cannons.

- Leading-Edge Valve Technology
- Increase Performance
- Ease of Maintenance
- Keep Existing Tank
- · Available in Negative or Positive Pressure Firing
- Compatible with the Martin® 6 Pack Program



**Positive Pressure Firing** 



Negative Pressure Firing



\* Available in selected countries

# ACCESSORIES



### **MARTIN® THERMO SAFETY SHIELD**

Slide gate safety valve allows timely maintenance on air cannons in high temperature processes without requiring the tank to be dismounted.

- **Improve Employee Safety:** Shelters workers from exposure to severe heat, gases, and high temperature material.
- **Simple to Install:** Sliding shield bolts between air cannon valve and mounting flange.
- Secure, yet Simple to Operate: Sliding shield operates under tough conditions, yet can be locked out to prevent intrusion.

### MARTIN<sup>®</sup> SOLENOID BANK WITH OR W/O TIMER

Energizes the solenoid valves to provide automatic sequencing control of up to ten air cannons.



### **MARTIN® AIR CANNON CONTROLLER**

Energizes the solenoid valves to control the discharge for a system of up to eight Martin<sup>®</sup> Air Cannons.

- **Precision Flow Management:** Provides automatic sequencing of the discharge of up to eight cannons.
- **Easy to Program:** Integral keypad and LCD make it simple to set or adjust firing schedule.
- Indoor or Outdoor Installation: Enclosure is water-tight/dust-tight/corrosion-resistant.

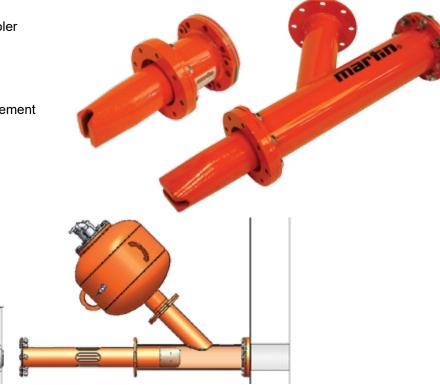
## MARTIN® SMART<sup>™</sup> SERIES JET NOZZLE

### QUICK AND EASY REPLACEMENT

The Martin<sup>®</sup> SMART<sup>™</sup> Series Jet Nozzle offers a simple yet innovative solution to the age-old problem of labor-intensive nozzle replacement. Eliminate the time and cost of cutting holes and breaking refractory to replace worn out nozzles.

- · Replacement is quick and easy
- · Limits or entirely eliminates damage to surrounding refractory
- No need to remove the air cannon tank (for Y-pipe nozzles)
- · Eliminates improper alignment
- · No entry required into the tower or cooler
- Provides the wide area of influence of a standard fan nozzle
- Available in straight or "Y" pipe arrangement









Standard Pipe Nozzle

**BLAST PATTERNS** 



Standard Fan Jet Nozzle



**Round Fan Jet Nozzle** 

### MARTIN® SMART<sup>™</sup> SERIES RETRACTABLE NOZZLE 360°

### **360-DEGREE CLEANING**

The Martin<sup>®</sup> SMART<sup>™</sup> Series Retractable Nozzle 360° is used for hard to reach locations in cement towers and other high-temp applications. The 360-degree nozzle makes cleaning on the center of the wall possible. Serviceable from the outside of the tower/vessel, so no waiting until the next scheduled outage for nozzle assembly replacement.


- 360-degree effective cleaning area
- Nozzle extends to fire then retracts to protect exposed tip from extreme heat
- Works with standard air cannons (150L Martin<sup>®</sup> Hurricane or Typhoon is recommended)
- · Nozzle weldment is serviceable from the outside of the riser duct
- · Controlled by one solenoid (110 volt / 220 volt / 24 volt)
- Less aggressive than blasting, eliminating damage to refractory from improper use of compressed CO<sub>2</sub>



### **BLAST PATTERN**



```
360° Nozzle
```



Nozzle extended

### **MARTIN® CORE GATE**

### SAFELY INSTALL AIR CANNONS & NOZZLES

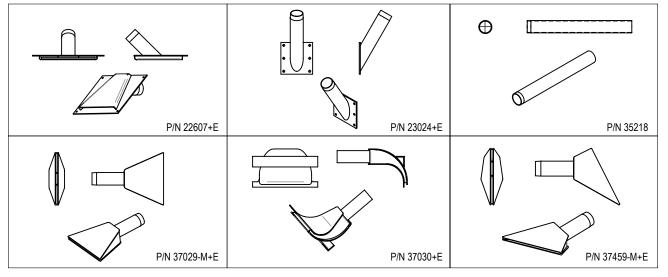
No entry required • No outage • No loss of production

The ONLY technology to safely install Air Cannons and Nozzles while in production

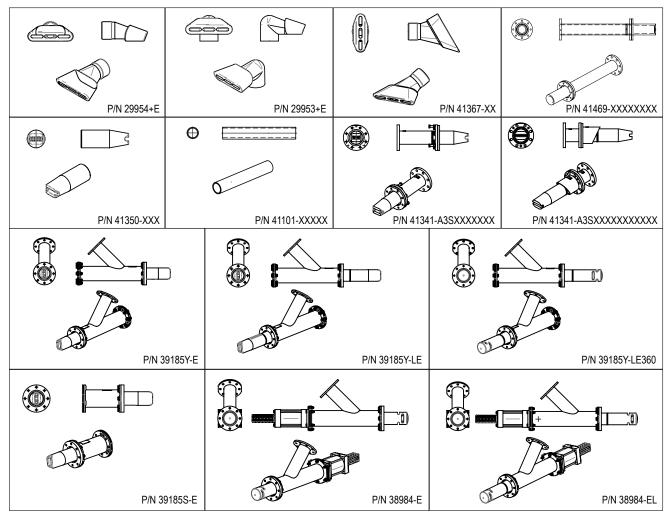
- Safe, quick and easy Installation
- · Install while in production
- Works with Martin® Smart Series Nozzles



### AMBIENT-TEMPERATURE NOZZLES



### **HIGH-TEMPERATURE NOZZLES**



Martin provides a wide range of nozzles to suit your specific applications.

### **AIR CANNONS**

### MARTIN® HURRICANE

35L Assembly P/N	38005-035-10DCP+E
70L Assembly P/N	38005-070-10DCP+E
150L Assembly P/N	38005-150-10DCP+E
Technical Data Sheet P/N	L3800

### MARTIN® TYPHOON

35L Assembly P/N	38005-035FD-10DCP+E
70L Assembly P/N	38005-070FD-10DCP+E
150L Assembly P/N	38005-150FD-10DCP+E
Technical Data Sheet P/N	L3809

Martin provides a wide range of vessels to suit your specific applications.

### **REPLACEMENT VALVES**

#### MARTIN® HURRICANE VALVE

Valve Assembly P/N	38071-E+E
Operator Manual P/N	M3737

#### MARTIN® TYPHOON VALVE

Valve Assembly P/N	38071-FD-E
Operator Manual P/N	M3813

### **SMART<sup>™</sup> SERIES NOZZLES**

#### MARTIN<sup>®</sup> SMART<sup>™</sup> SERIES JET NOZZLE

Straight Nozzle Assembly P/N	39185S-E
Replacement Straight Nozzle P/N	39184S-NW
Y-Pipe Nozzle Assembly P/N	39185Y-E / 39185Y-LE
Replacement Y-Pipe Nozzle P/N	39184Y-NW
Technical Data Sheet P/N	L3986

### MARTIN® 6 PACK

Martin <sup>®</sup> 6 Pack Hurricane P/N	38071-E-6R-1
Martin <sup>®</sup> 6 Pack Typhoon P/N	38071-FD-E-6R-1

### MARTIN® PASSPORT RETROFIT VALVE

Passport P/N	39558
Passport with Hurricane Valve P/N	39558-Н
Passport with Typhoon Valve P/N	39558-FD

#### MARTIN® SMART SERIES RETRACTABLE NOZZLE 360°

Nozzle Assembly P/N	38984-E / 38984-EL
Replacement Nozzle P/N	38983-NW
Technical Data Sheet P/N	L3935

### **ACCESSORIES**

#### MARTIN® AIR CANNON CONTROLLER

Solenoid Bank (with or without timer) Controller for up to ten air cannons		
Assembly P/N	41362-XXXXXXX	
Controller for up to eight air cannons		
Assembly P/N	41294-XXXX	

### MARTIN® CORE GATE

Assembly P/N

39351-CG-E

#### MARTIN® THERMO SAFETY SHIELD

4-in. Threaded Assembly P/N	38189-4E+E
4-in. Plain Assembly P/N	38189-4PE+E
Technical Data Sheet P/N	L3622





#### **GLOBALLOCATIONS**



### MARTIN ENGINEERING LTD

The Tangent Hub, Unit 33, Weighbridge Rd, Shirebrook, Mansfield, NG20 8RX, UK Tel.: +44 (0)1159 464746 Fax: +44 (0)1159 465550 info@martin-eng.co.uk www.martin-eng.co.uk

Part No. L3748UK-05/19